

2019-20

Definition and terminology changes

Replace "formal award" terminology with "recognized postsecondary credential".

Replace "contact hour" with "clock hour".

Add instruction to exclude students receiving Experimental Pell.

# Award Levels: Institutional Characteristics Completions

Prior to 2020-21

Award Level	
1	Postsecondary award, certificate, or diploma of (less than one academic year)  - less than 900 contact or clock hours, or - less than 30 semester or trimester credit hours, or - less than 45 quarter credit hours
2	Postsecondary award, certificate, or diploma of (at least one but less than two academic years)  - at least 900 but less than 1800 contact or clock hours, or  - at least 30 but less than 60 semester or trimester credit hours, or  - at least 45 but less than 90 quarter credit hours
3	Associate's degree
4	Postsecondary award, certificate, or diploma of (at least two but less than four academic years)  - 1800 or more contact or clock hours, or - 60 or more semester or trimester credit hours, or - 90 or more quarter credit hours
12	Other (specify in box below)

0 0 4 05

2020-21

Awar	Award Level								
BELO	BELOW THE BACCALAUREATE:								
1a		Postsecondary award, certificate, or diploma of - less than 300 clock hours, or - less than 9 semester or trimester credit hours, or - less than 13 quarter credit hours							
1b		Postsecondary award, certificate, or diploma of - 300-899 clock hours, or - 9-29 semester or trimester credit hours, or - 13-44 quarter credit hours							
2		Postsecondary award, certificate, or diploma of - at least 900 but less than 1,800 clock hours, or - at least 30 but less than 60 semester or trimester credit hours, or - at least 45 but less than 90 quarter credit hours							
3		Associate's degree							
4		Postsecondary award, certificate, or diploma of - 1,800 or more clock hours, or - 60 or more semester or trimester credit hours, or - 90 or more quarter credit hours							
12		Other (please specify in context box below)							

(Michigan Cosmetology Programs Only)										
Prior to 2020 - 21 Award Levels Less than 900 clock hours Between 900 and 1800 clock hours 1800 or more clock hours	Manicurist Cosmetology Barber	Massage Therapy (625)	Esthiology (600)	Natural Hair Culturist (400)	Instructor programs (300 - 500 clock hours)					
2020-21 Award Levels Less than 300 clock hours 300 - 899 clock hours Between 900 and 1800 clock hours 1800 or more clock hours	Manicurist Cosmetology Barber	Massage Therapy (625)	Esthiology (600)	Natural Hair Culturist (400)	Instructor programs (300 - 500 clock hours)					

(Michigan Quarter Credit Hour Programs)							
Prior to 2020 - 21 Award Level Less than 45 quarter credit hours Between 45 and 90 credit hours 90 or more credit hours	HVAC Technician (39) Surgical Technician (72)	Certified Nursing Assistant (4) Medical Assistant (60)		Electrical Technician (48)			
2020-21 Award Levels Less than 90 credit hours (2) Less than 13 credit hours (1a) 12 to 44 credit hours (1b) 90 or more credit hours (4)	Surgical Technician (72) Certified Nursing Assistant (4) HVAC Technician (39)	Medical Assistant (60)	Practical Nurse (55)	Electrical Technician (48)			

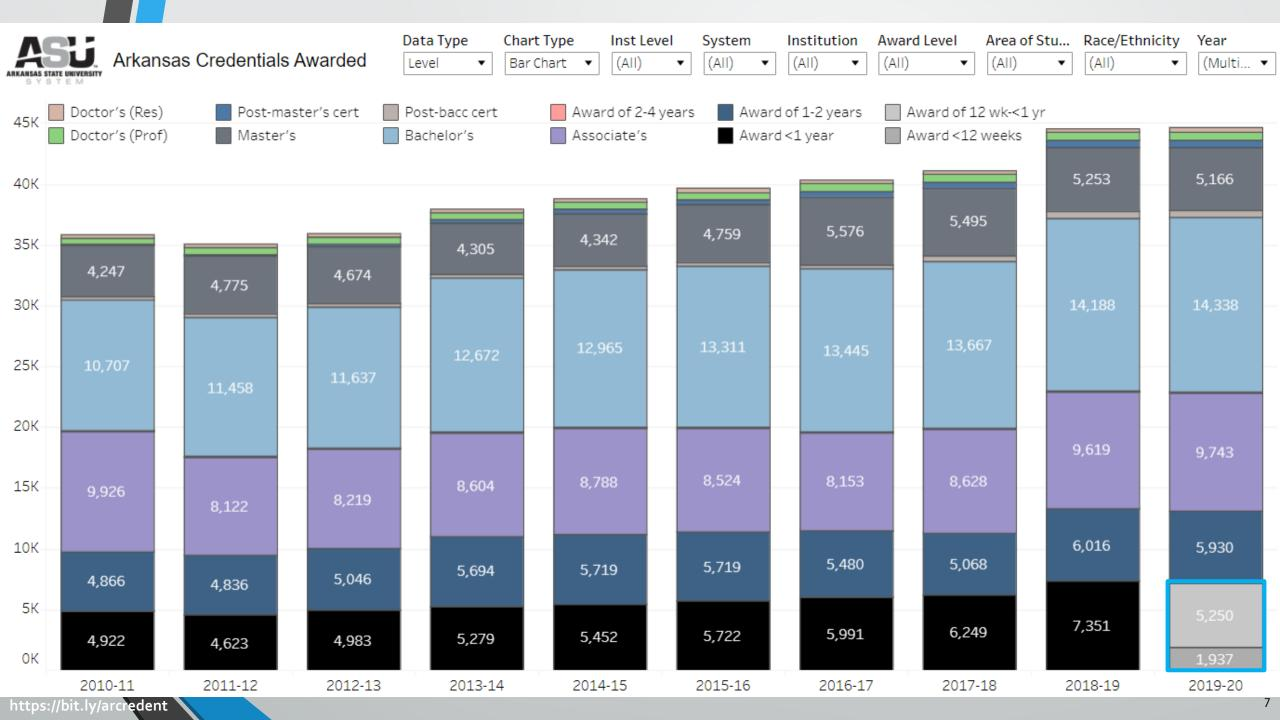
2020-21 Award Levels									
Michigan Port Huron Taylortown									
	Douglas J Aveda Empire Beauty College of Paul Mitchell the Cosmetology School of Bea								
	Institute	School-Michigan	Beauty-Monroe	School-Michigan	College	Inc			
Less than one year (2)	1	1	1	1	1	1			
Less than 12 weeks (1a)	0	0	0	0	0	0			
12 weeks but less than one year (1b)	1	1	1	1	1	1			
One year but less than two years (4)	1	1	1	1	1	1			

2019-20 Award Levels									
	Douglas J Aveda	Port Huron Cosmetology	Taylortown School of Beauty						
	Institute	School-Michigan	Beauty-Monroe	School-Michigan	College	Inc			
Less than one year	1	1	1	1	1	1			
One but less than two years	1	1	1	1	1	1			

IPEDS only captures the award level by type – not the number of programs that are within that award type! We need to look at the Completions data to get a better picture!

# Award Levels: Impact on Data Analysis & Higher Education Operations

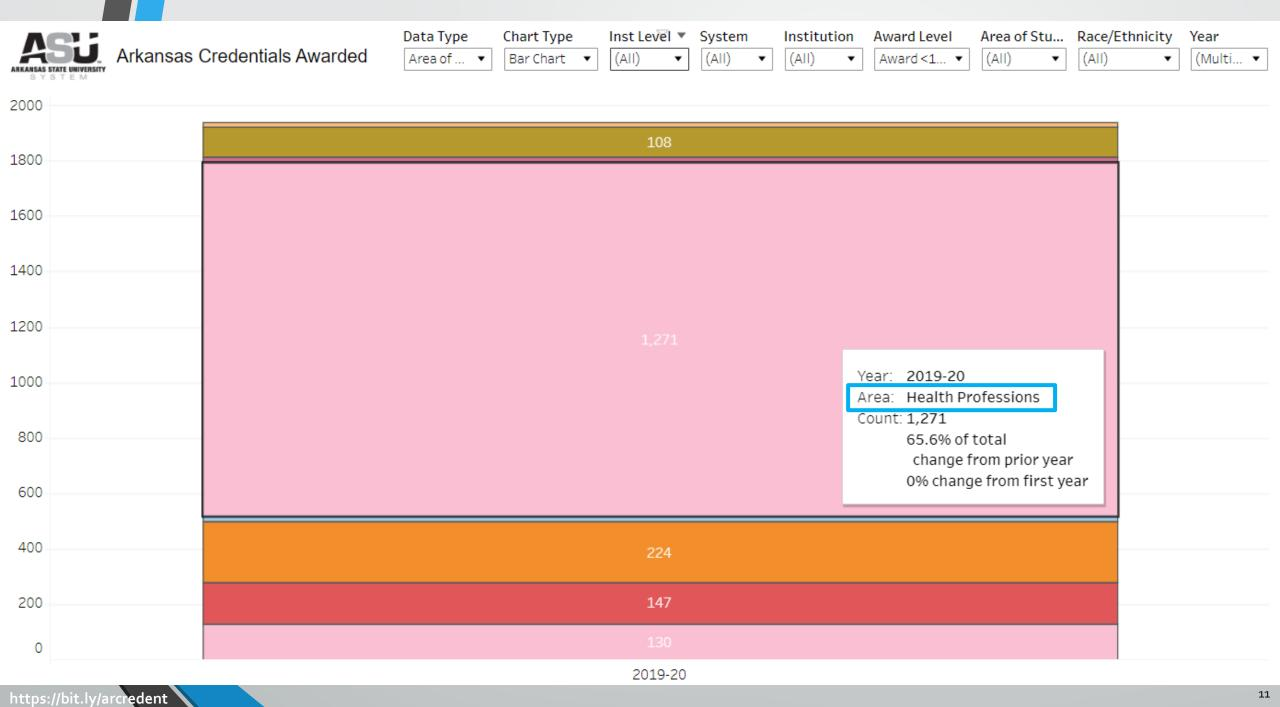
	DEGREE LEVEL	2YR	4YR						
	CERTIFICATE OF PROFICIENCY & Basic Certificate	1	0.5		4YR UNIV. DEGREE TYPE		ı		
ľ	TECHNICAL CERTIFICATE	2	1		STEM	STEM 3		STUDENT CHARACTERIS	STICS
	ADVANCED CERTIFICATE, POST-			i	HIGH DEMAND	1.5		ALL STUDENTS	1
	BACCALAUREATE CERTIFICATE,	2	١. ا		OTHER	1		ADULT	0.29
	POST-MASTER'S CERTIFICATE, SPECIALIST, OR POST-FIRST PROFESSIONAL CERTIFICATE			X	OR		X	UNDERSERVED RACE	0.29
	ASSOCIATE DEGREE	3	2	<b>,</b> ( )	2YR COL. DEGREE	TYPE	, , ,	UNDERSERVED ACADEMIC	0.29
	AUGUSTATE DESTILE				STEM	3		UNDERSERVED INCOME	0.29
	BACHELOR'S DEGREE	NA	4		HIGH DEMAND	3		ONDERIOENTED INCOME	0.20
	MASTER'S DEGREE	NA	5			1			
	DOCTORAL DEGREE	NA	6		OTHER	ı			











HIGHER EDUCATION

# Many certificate programs don't pay off, but colleges want to keep them

Institutions are quietly resisting a proposal to strip federal funding from low-payoff programs

By Lilah Burke

April 30, 2022 at 8:00 a.m. EDT



https://www.washingtonpost. com/education/2022/04/30/ce rtificate-programs-cuttingfederal-funding/



« BACK TO SCHOOL PROFILE

SHARE THIS SCHOOL

#### All Fields of Study Offered at <u>Arkansas State</u> <u>University-Beebe</u>

Undergraduate Cert

Associate's Degree

Bachelor's Degree

Post-baccalaureate

Master's Degree



https://collegescorecard.ed.gov/

# 2020-21 Completions: Distance Education

Question: "Is at least one program within this CIP code offered as a distance education program?"

Change answer options from "yes" or "no" to:

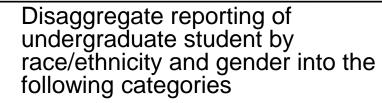
- All programs in this CIP code in this award level can be completed entirely via distance education. (Radio button)
- Some programs in this CIP code in this award level can be completed entirely via distance education. (Radio button)
  - At least one program in this CIP code in this award level has a mandatory onsite component. (Checkbox)
  - At least one program in this CIP code in this award level has a non-mandatory onsite component. (Checkbox)
- None of the programs in this CIP code in this award level can be completed entirely via distance education.
   (Radio button)

#### 2020-21

## 12-Month Enrollment: Student Demographics

Report the number of undergraduate students and graduate students by race/ethnicity and gender

- Race/ethnicity
- Gender



- Degree/certificate-seeking, First-time student
- Degree/certificate-seeking, Transfer-in student
- Degree/certificate-seeking, Continuing/Returning student
- Non-degree/certificate seeking

#### 2020-21

#### 12-Month Enrollment: Distance Education

Distance education question added which requires reporting distance education students

- Report number of undergraduate degree/certificate-seeking, undergraduate non-degree/certificate-seeking, and graduate students that are:
  - Enrolled exclusively in distance education courses
  - Enrolled in at least one but not all distance education courses
  - Not enrolled in any distance education courses

# Transfer-In Students: Graduation Rates (GR) Graduation Rates 200 (GR200)

The **complete new** definition for transfer-in student is:

A student entering the reporting institution for the first time but known to have previously attended a postsecondary institution at the same level (e.g., undergraduate or graduate).

This includes new students enrolled in the fall term who transferred into the reporting institution the prior summer term. The student may transfer with or without credit.

For systems of coordinated institutions (multi-campus system), students are to be identified as transfer-in students upon entering an institution from another institution within the same coordinated system.

Transfer-Out Students: Graduation Rates (GR)
Graduation Rates 200 (GR200)

The **complete new** definition for transfer-out student is:

A student that leaves the reporting institution and enrolls at another institution.

For systems of coordinated institutions (multi-campus system), students are to be identified as transfer-out students when leaving an institution to enroll into another institution within the same coordinated system.

2019-20

Transfer-Out Students: Graduation Rates (GR)

Graduation Rates 200 (GR200)

New FAQ:

Q: My institution is part of a coordinated system of institutions. If a student transfers out of my institution and goes to another institution within the coordinated system, can I count that student at my institution as a completer?

A: No. Your institution may not count that student as completer because that student is considered a transfer-out student. Each reporting entity that has an IPEDS UnitID is recognized as an individual reporting institution for Graduation Rates purposes and can only report completers if that campus confers the award or degree.

# 2019-20 Transfer-In and Out Students: Outcome Measures (OM)

#### The **complete new** OM FAQ #30 is:

- Q Are first-time or non-first-time students who transfer-out to another institution included in the non-first-time entering cohort of the transfer-in institution?
- A: Yes. If first-time or non-first-time students transfer into your institution and have never been previously enrolled in your institution, you should report them in the appropriate non-first-time entering subcohort.

For systems of coordinated institutions (multi-campus systems), each reporting entity with an IPEDS UnitID is recognized as an individual reporting institution for Outcome Measures purposes. Only the institution that confers the degree or award can report the students as a completer. Thus, if a student transfers out of the initial institution (institution A) and transfers-in to another institution (institution B) within a coordinated system, that student is reported as a transfer-out by the initial institution (institution A), regardless of whether or not that student received a degree or award at another institution (institution B) within the coordinated system.

## 2017-18 Outcome Measures (OM)


- Academic reporters will report on a full-year entering cohort
- A new award status of 4-years after entry will be added
- At the 4-, 6-, and 8-year award statuses, institutions will report the highest award earned
- Four Pell Grant sub-cohorts will be reported for each of the four OM cohorts (FTFT, PTFT, FTNFT, and PTNFT)

## 2017-18 Outcome Measures (OM) - Limitations

- Cohorts are aggregated:
  - First-time, full-time entering, Non-Pell Grant recipients
  - First-time, full-time entering, Pell Grant recipients
  - First-time, part-time entering, Non-Pell Grant recipients
  - First-time, part-time entering, Pell Grant recipients
  - Non-first-time, full-time entering, Non-Pell Grant recipients
  - Non-first-time, full-time entering, Pell Grant recipients
  - Non-first-time, part-time entering, Non-Pell Grant recipients
  - Non-first-time, part-time entering, Pell Grant recipients
- This makes it difficult to filter for a single attribute (e.g., Pell students)

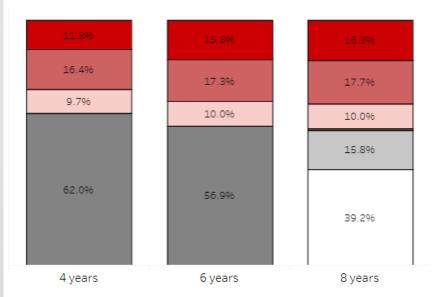
## 2017-18 Outcome Measures (OM) - Limitations

Not able to track flow of students from one credential to another





#### Outcome Measures by Year for 12-13 Cohort



Certificate

Still enrolled at the institution

#### Outcomes at 8 Years Trend by Year

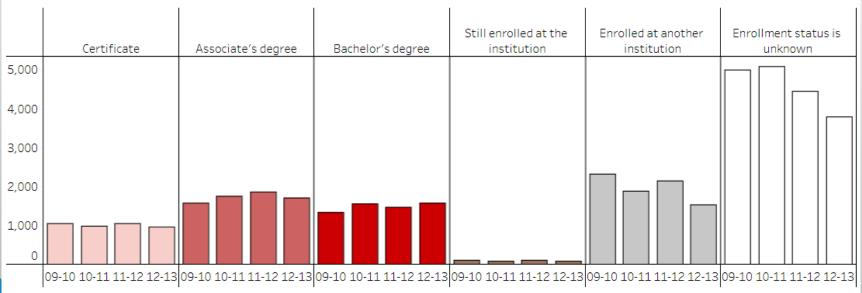
Outcome	09-10	10-11	11-12	12-13
Total	100.00%	100.00%	100.00%	100.00%
Certificate	9.16%	8.71%	9.53%	10.0296
Associate's degree	13.85%	15.44%	16.74%	17.74%
Bachelor's degree	11.79%	13.62%	13.27%	16.32%
Still enrolled at the institution	0.98%	0.82%	0.95%	0.90%
Enrolled at another institution	20.33%	16.57%	19.40%	15.78%
Enrollment status is unknown	43.89%	44.84%	40.10%	39.24%

No credential earned

#### Outcomes at 8 Year Trend by Outcome

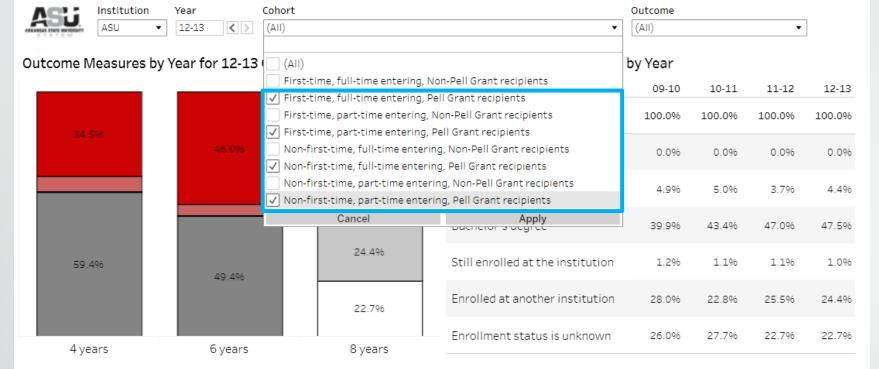
Bachelor's degree

Associate's degree

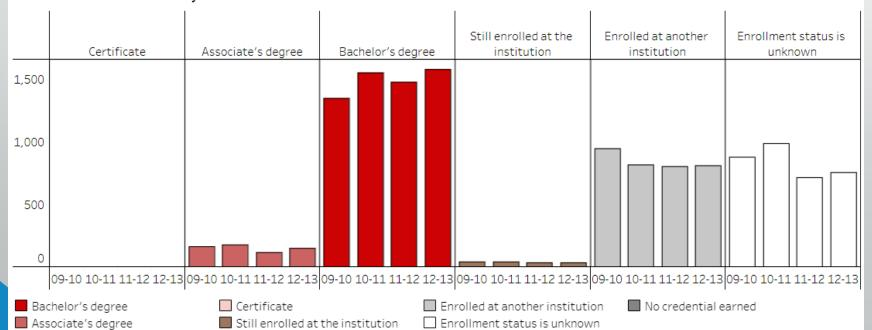


Enrolled at another institution

☐ Enrollment status is unknown



#### Outcomes at 8 Year Trend by Outcome



#### 2019-20 Changes to endowment net assets (F)

Added lines 03-03d to Part H to collect more detail on the change in endowments (see below)

03 Change in value of endowment net assets (calculated value = 02 - 01)

03a New gifts and additions

03b Endowment and investment return

03c Spending distribution use

03d Other (calculated value 03 - (03a+03b+03c)

# 2021 NACUBO-TIAA Study of Endowments

2/18/2022

Results from the 2021 NACUBO-TIAA Study of Endowments are now available.

Please see the following resources for key data and findings from the 2021 NTSE:

- 2021 NTSE press release.
- Public tables from the 2021 and prior recent Studies.
- Presentation of key insights from the 2021 NTSE.
- Infographics with important data from the 2021 NTSE.
- Frequently Asked Questions about college and university endowments.
- Historic Endowment Study Data for information from 2020 to 1974.
- For further information, go to our NTSE Frequently Asked Questions page.

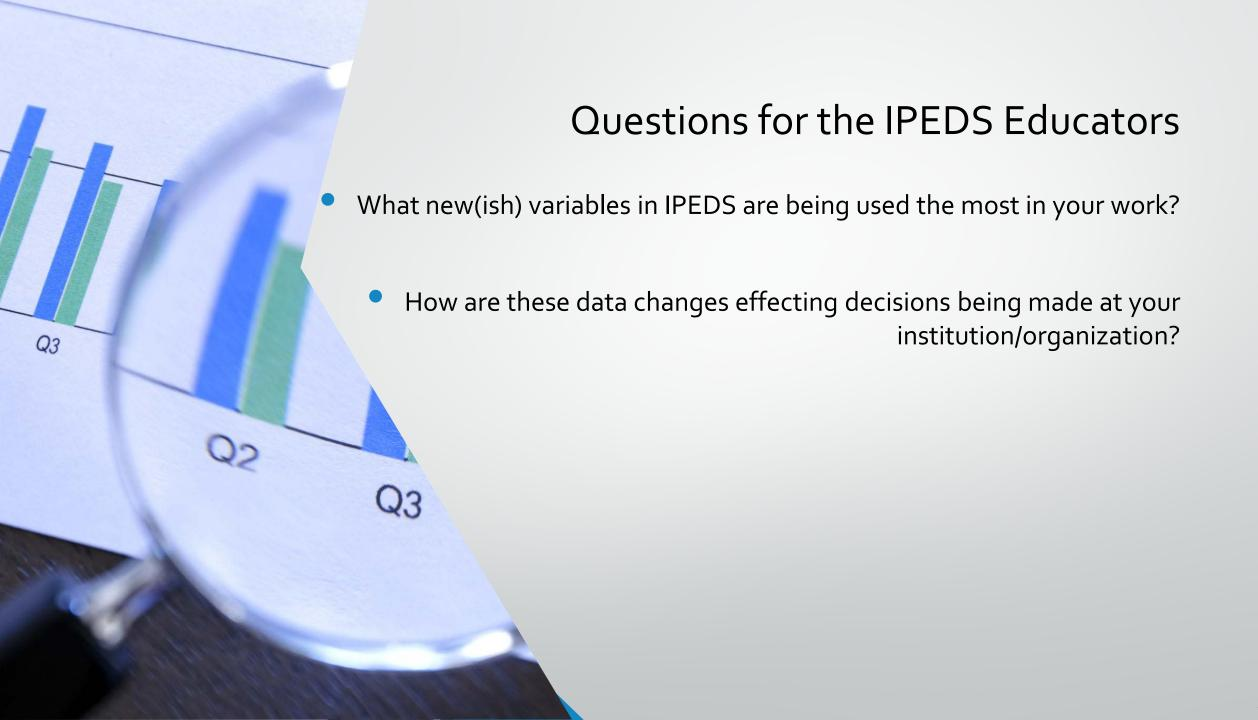
The full 2021 NTSE final report is now available for purchase.



2021-study-shows#<sup>28</sup>

https://www.nacubo .org/Research/2021/ NACUBO-TIAA-







## Questions for LaJanis & Eric



Recent IPEDS Changes: Expanding the Postsecondary Data Domain and Examples of Data Use

LaJanis Allen & Eric Atchison

May 19, 2022